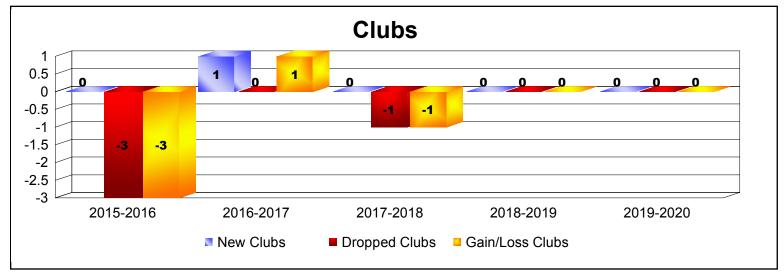
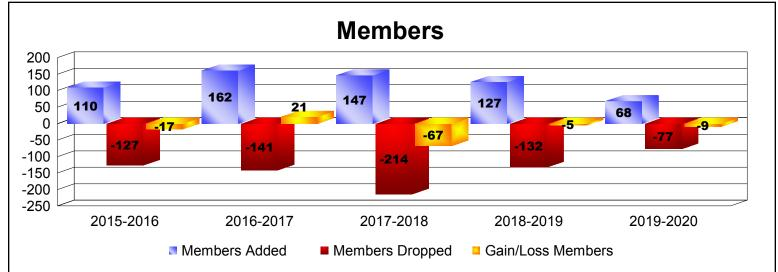
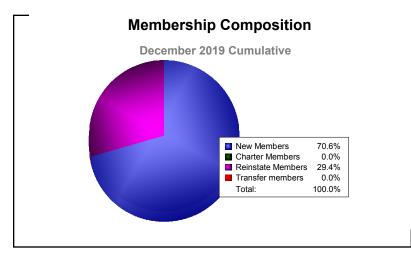
District 36 G

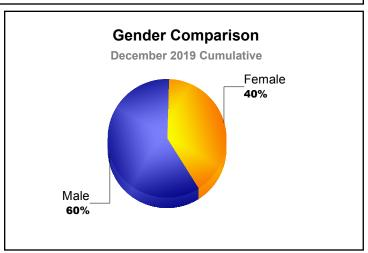
As of December 2019 Cumulative

Year	New Clubs	Dropped Clubs	Gain/ Loss Clubs	New Members	Charter Members	Reinstate Members	Transfer Members	Total Member Added	Total Members Dropped	Gain/ Loss Members
2015-2016	0	-3	-3	99	0	8	3	110	-127	-17
2016-2017	1	0	1	115	25	19	3	162	-141	21
2017-2018	0	-1	-1	129	4	11	3	147	-214	-67
2018-2019	0	0	0	93	4	26	4	127	-132	-5
2019-2020	0	0	0	48	0	20	0	68	-77	-9
Average	0	-1	-1	97	7	17	3	123	-138	-15









MBR0065 Page 1 of 1 1/6/2020 4:35:38AM